TACC Student Needs Survey

INITIAL FINDINGS

Chris Fernandez, Director of Policy Analysis

cfernandez@tacc.org





- Methodology
- Sample characteristics
- Employment & Income
- Health & Household
- Students with Disabilities
- Technology
- Academic plans

METHODOLOGY

- Online survey- response bias
- One required question: primary college attended
- 33 optional questions
- Colleges receive link, email template, two updates
- No recruitment strategy tracking- colleges distribute at will
- March 30, 2020 to April 22, 2020 collection window
- 30.6K unique visits, yielding 27.6K good responses (partials allowed)

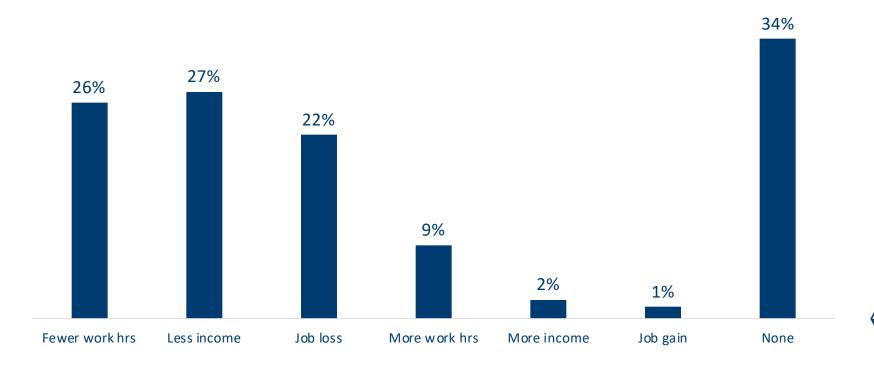


SAMPLE CHARACTERISTICS

Table 1. Sample Characteristics Compared to Statewide Community College Enrollment (Fall 2019)		
	Respondent Sample	Statewide Enrollment
Gender (n=22,626)		
Female	75.0%	58.8%
Male	24.2%	41.2%
Other	0.8%	not reported
Race/ethnicity (n=22,626)		
Asian or Pacific Islander	3.2%	4.8%
Black or African-American	9.0%	12.6%
Hispanic or Latino/a/x	37.3%	47.0%
White	45.5%	29.8%
Other	5.0%	5.9%
Age (n=22,629)	(state categories are	25-29, 30-34, and >=35)
18 to 24	56.5%	67.4%
25 to 30	15.7%	13.1%
31 to 35	9.7%	7.5%
Older than 35	18.1%	12.0%
Degree program (n=22,623)	(excluding Other/Not	sure)
Academic associate degree (AA, AS, AAT)	69.9%	77.8%
Technical associate degree (AAS)	13.1%	20.4%
Technical/vocational certificate/award	6.7%	1.7%
Bachelor's of Applied Technology or Nursing (BAT or BSN)	10.3%	0.2%
Other	8.8%	n/a
Not sure	11.2%	n/a
Enrollment intensity (n=22,668)		(degree-seeking)
Full-time	60.2%	23.0%
Part-time	36.0%	77.0%
Not sure	3.8%	n/a

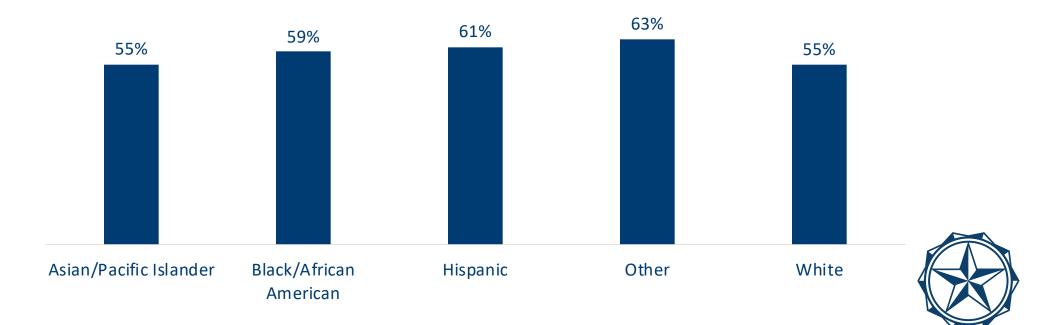


Employment/Income Changes since COVID-19 Outbreak (n=27,506)

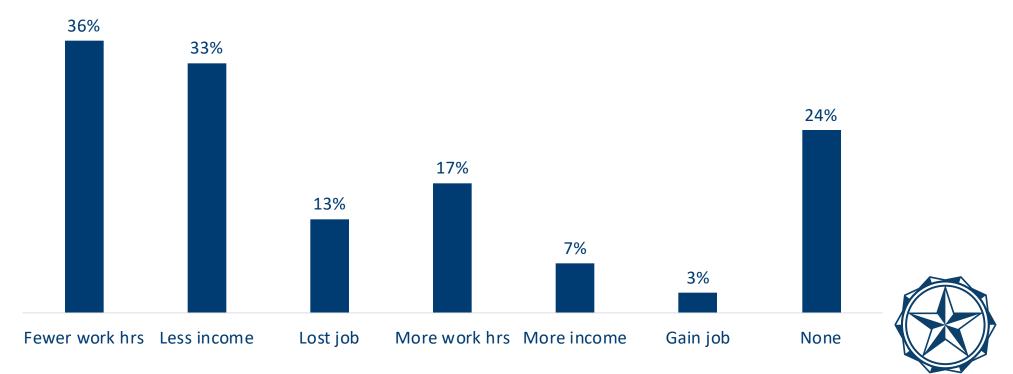




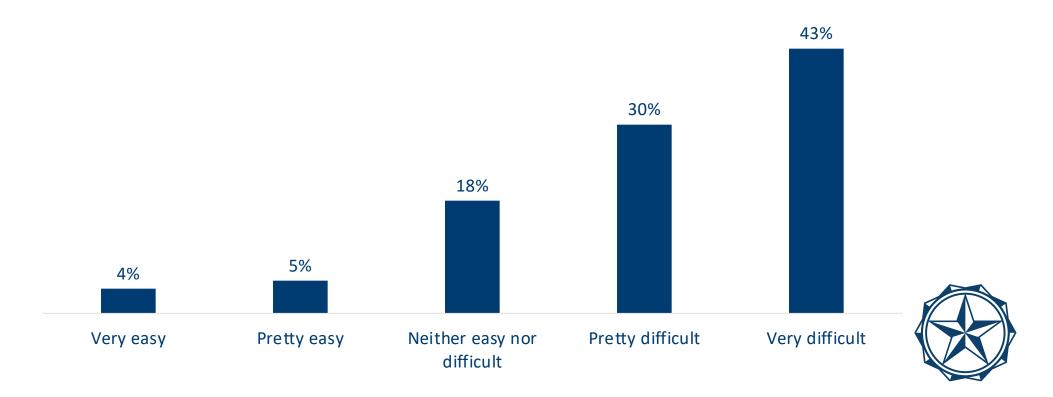
Any Negative Employment/Income Changes since COVID-19 Outbreak, by Race/Ethnicity (n=22,553)



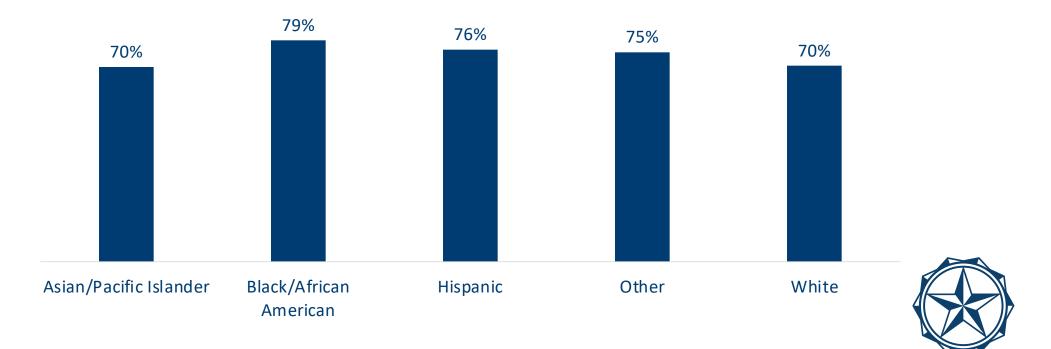
30-Day Employment/Income Change Expectations among Currently Employed Students (n=14,567)



Difficulty of Acquiring \$500 in Cash/Credit within 30 Days (n=27,510)



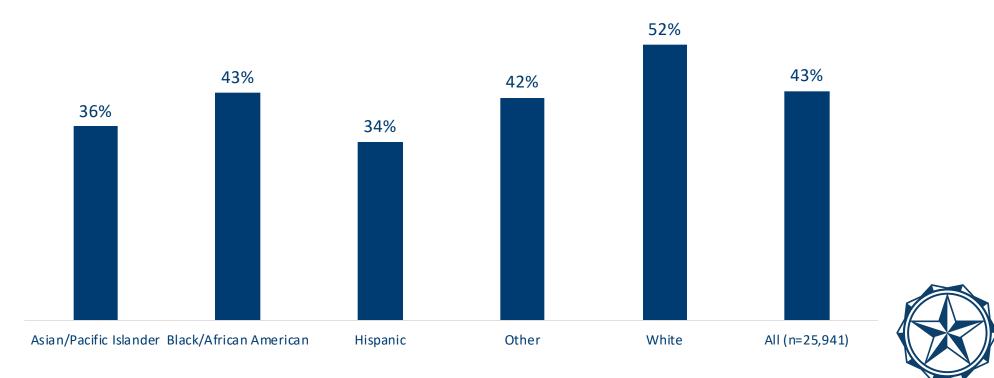
Pretty or Very Difficult to Acquire \$500 in Cash/Credit within 30 Days, by Race/Ethnicity (n=22,565)



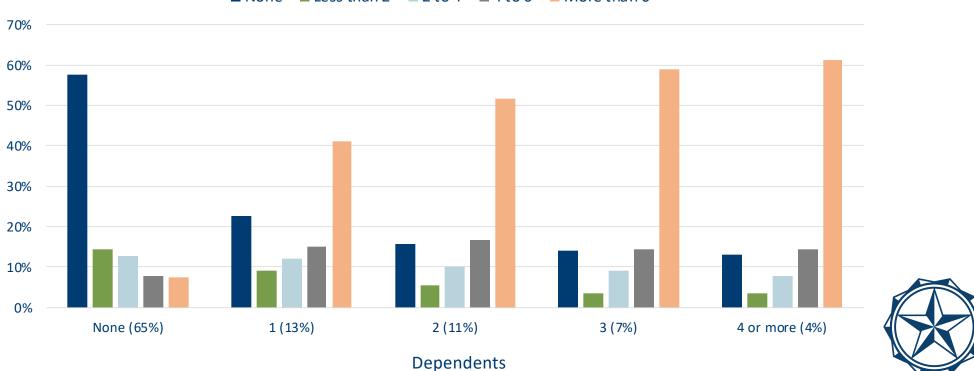
Household Health Insurance Coverage by Race/Ethnicity (n=22,583)



Confidence in Household Medical Access by Race/Ethnicity (n=22,566)

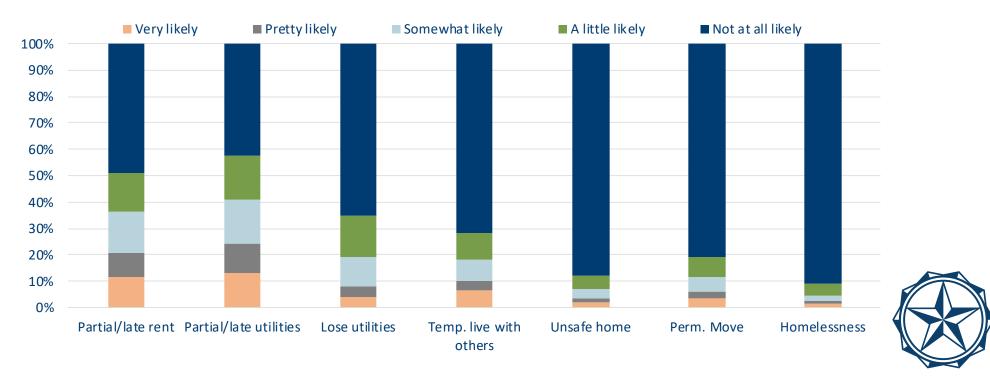


Additional Daily Care Hours by Number of Dependents (n=25,856)

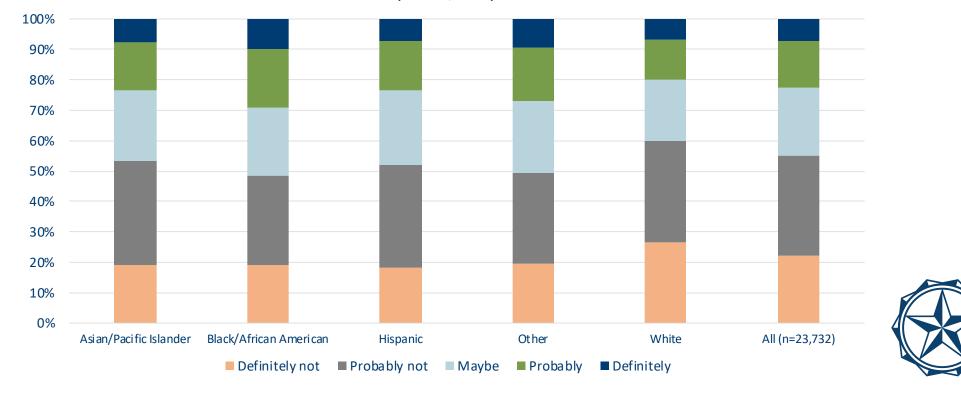


■ None ■ Less than 2 ■ 2 to 4 ■ 4 to 6 ■ More than 6

Perceived Likelihood of Housing Insecurity Experiences within 30 Days (n=24,483)

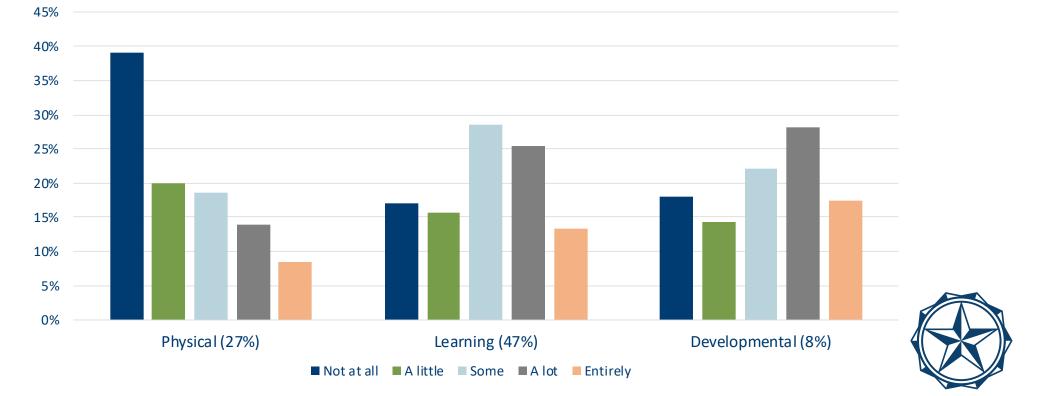


Perceived Likelihood of Food Insecurity Experiences within 30 Days (n=22,575)



STUDENTS WITH DISABILITIES

Reliance on College for Disability Services, by Disability Type (n=1,717)

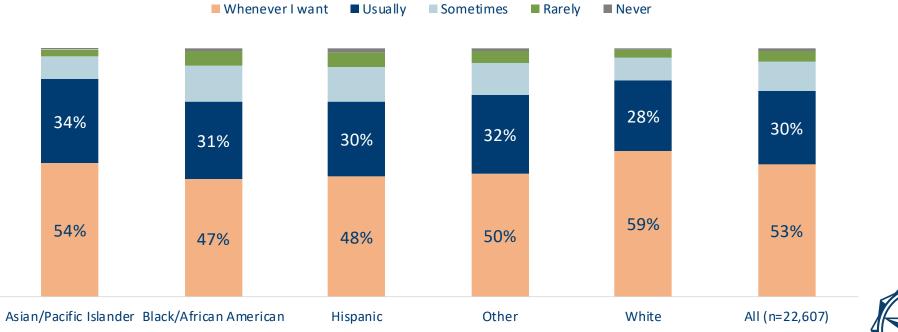


STUDENTS WITH DISABILITIES

35% 30% 25% 20% 15% 10% 5% 0% Physical (27%) Not at all A little Some A lot Entirely

Disruption to Disability Services, by Disability Type (n=1,714)

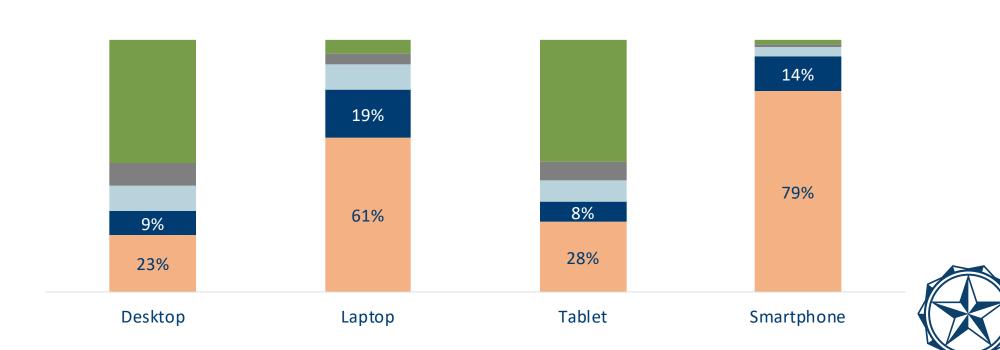
Internet Accessibility by Race/Ethnicity (n=22,446)



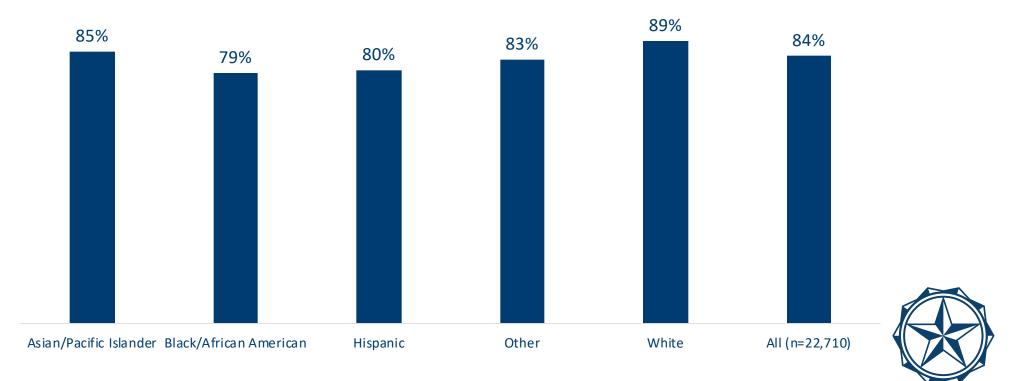




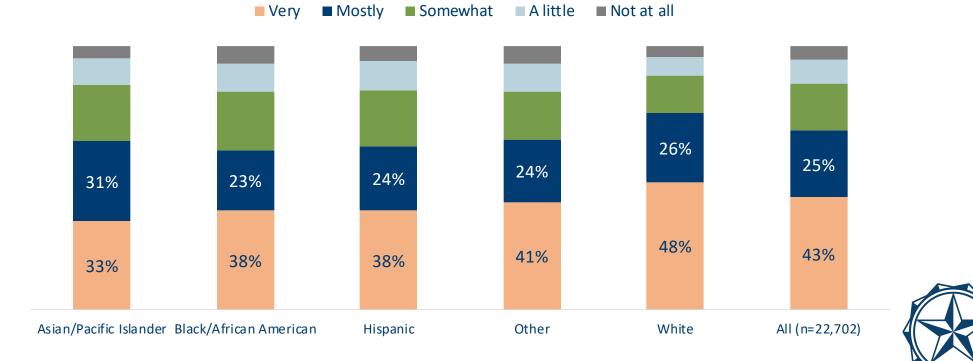
■ Whenever I want ■ Usually ■ Sometimes ■ Rarely ■ Never



Regular Access to a Computer, by Race/Ethnicity (n=22,548)



Confidence in Devices to Complete Online Courses, by Race/Ethnicity (n=22,541)

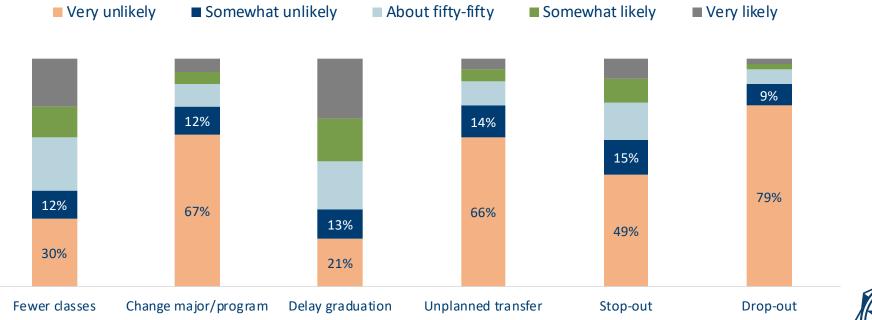


Frequency of Issues with Online Coursework (n=22,452)

Issue	%
Finding a quiet place/time for schoolwork	57%
Using the online learning system	30%
Accessing other hardware (printer, camera, etc.)	29%
Scheduling issues	29%
Accessing the internet	29%
Communicating with college professors/staff	26%
Login issues	19%
Getting the right software	18%
Accessing a working computer/device	13%
No issues	19%

ACADEMIC PLANS

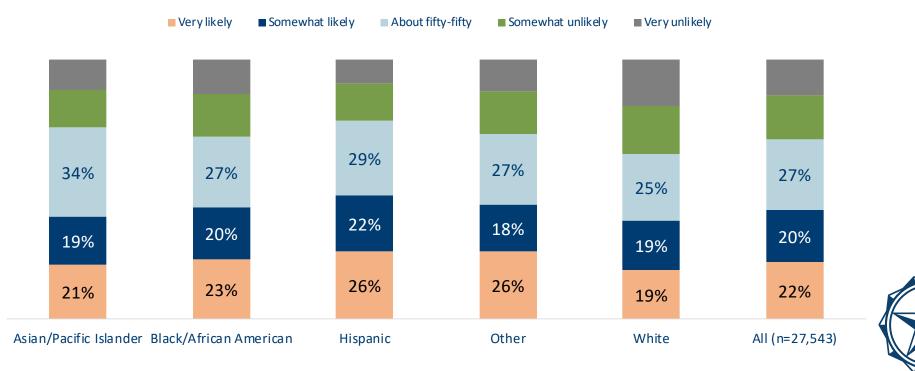
Perceived Likelihood of Future Academic Changes (n=22,731)





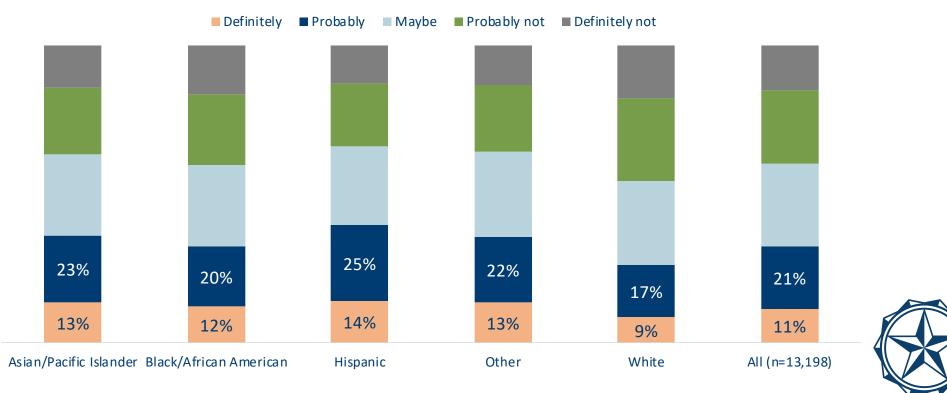
ACADEMIC PLANS

Perceived Likelihood of Financially-Motivated Academic Change within One Year, by Race/Ethnicity (n=22,595)



ACADEMIC PLANS

Intentions to Delay/Cancel Transfer Plans, by Race/Ethnicity (n=13,142)



SOME EARLY TAKE-AWAYS



- Black & Hispanic students at greater risk
- Precarious finances, bad outlook
- Poor access to healthcare
- Struggles to pay rent & utilities
- Disruptions to disability services
- Time challenges, esp. with dependents
- Tech issues for a significant minority